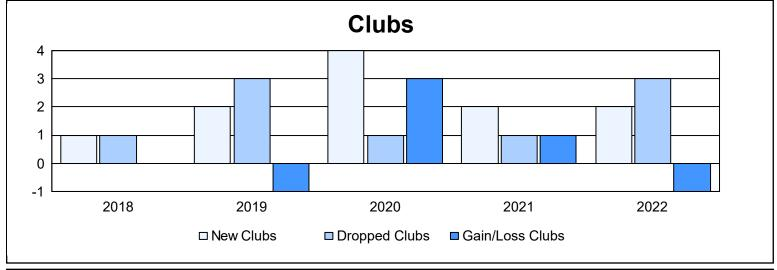
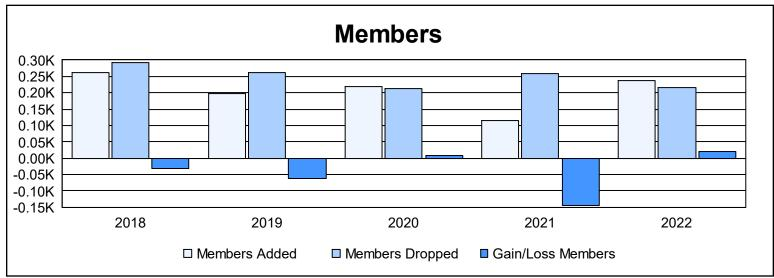
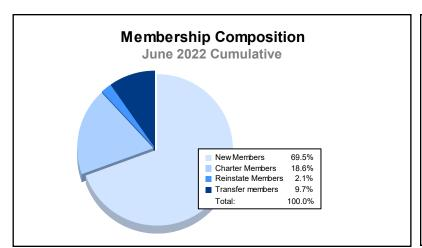
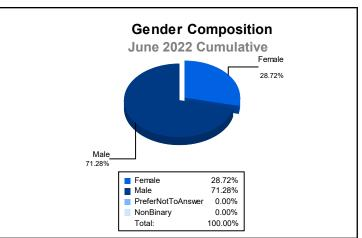
District 103 E As of June 2022 Cumulative

Year	New Clubs	Dropped Clubs	Gain/ Loss Clubs	New Members	Charter Members	Reinstate Members	Transfer Members	Total Member Added	Total Members Dropped	Gain/ Loss Members
2017-2018	1	1	0	204	20	6	31	261	291	-30
2018-2019	2	3	-1	143	42	4	10	199	262	-63
2019-2020	4	1	3	104	98	2	16	220	212	8
2020-2021	2	1	1	60	45	4	7	116	259	-143
2021-2022	2	3	-1	164	44	5	23	236	217	19
Average	2	2	0	135	50	4	17	206	248	-42









MBR0065 Page 2 of 2 1/10/2023 2:32:05AM